





















Ball-shaped door lock

Technopolymer

CLAMP

Acetal resin based (POM) technopolymer.

Glass-fibre reinforced polyamide based (PA) technopolymer, black colour, matte finish.

MOUNTING

Self-tapping screw Ø 4.8 mm. UNI 7981 B or M5 cylindrical head screw with hexagon socket DIN 912.

FEATURES AND APPLICATIONS

BPS ball-shaped door lock (ELESA patent) consists of a clamp to be fixed to a frame and a ball to be fixed to a door.

The clamp, in which the ball fixed to the closing door is inserted, is a mechanical stop device also to the door movement, thanks to its

The screws, that fix the clamp and the ball respectively to the frame and to the door, are identical. Thus, making the assembly easier.

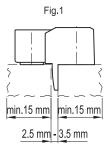
Under specific tests, the clamp showed constant performances for more than 20.000 cycles.

The ball-shaped door lock has been conceived for use with both shutter doors and sliding doors.

The minimum thickness for the profile suitable for use is 15 mm, while the distance between door and frame must be within 2.5 mm and 3.5 mm (fig.1).

ACCESSORIES ON REQUEST

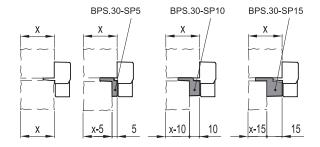
BPS.30-SP: acetal based (POM) technopolymer spacers kit 5, 10, 15 mm (sold separately), black colour in order to compensate possible differences in width between frame and door.





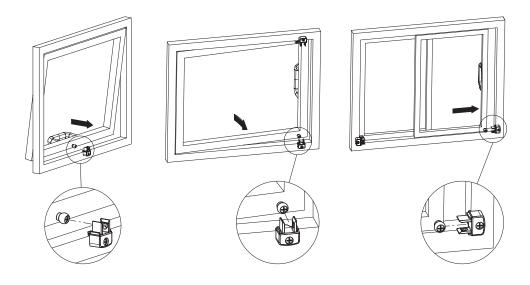
ELESA Original design

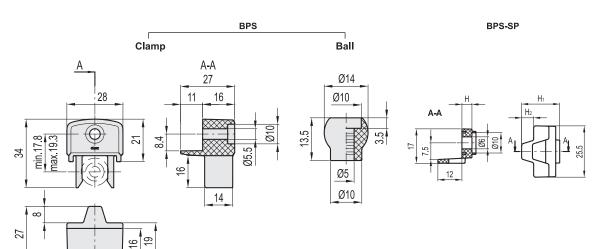
Examples of BPS.30-SP spacers assembly



Thickness differences between frame and door	Spacer to be used	Description
0	-	-
5 mm	5 mm	BPS.30-SP5
10 mm	10 mm	BPS.30-SP10
15 mm	15 mm	BPS.30-SP15
20 mm	10 mm + 10 mm	BPS.30-SP10 + BPS.30-SP10
25 mm	5 mm 10 mm + 15 mm BF	
30 mm	15 mm + 15 mm	BPS.30-SP15 + BPS.30-SP15

Application examples





BPS

Code	Description	Opening release strength [N]	47
6251	BPS.30	30	10

BPS-SP

Code	Description	н	H1	H2	7,7
6253	BPS.30-SP5	5	19	6	3
6254	BPS.30-SP10	10	23	8	4
6255	BPS.30-SP15	15	28	9	5

0



