TCC-PBF



Mounting base for hinged joints

Technopolymer

BASE

Glass-fibre reinforced polyamide based (PA) technopolymer, RAL 9005 (C9) black colour or grey RAL 7040 (C33) colour, matte finish.

SCREW AND NUT (SUPPLIED)

Cylindrical-head screws with hexagon socket in AISI 304 stainless steel with anti-seizure treatment.

Self-locking nut in AISI 304 stainless steel.

STANDARD EXECUTIONS

TCC-PBF-E: external teeth.

- TCC-PBF-S: without teeth.

FEATURES

A base with external teeth can be joined to a clamp with internal teeth, or a base without teeth to a clamp without teeth, to create a hinged joint.

Joints comprising bases with external teeth and clamps with internal teeth (36 teeth) have a 10° adjustment angle.

Joints comprising bases and clamps without teeth can be positioned at any angle.

The "s" grub screw may be replaced by the kit TCC-KS.

TECHNICAL DATA

The resistance values shown in the table were measured during laboratory tests at ambient temperature with the screws tightened to the suggested torque "C#".



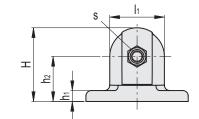


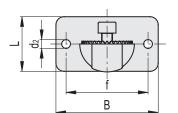
ELESA Original design

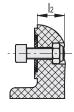
ACCESSORIES ON REQUEST (TO BE ORDERED SEPARATELY)

- TCC-KS: clamping kit.
- TCC-KV: screws and clamping nuts.

TCC-PBF-S







TCC-PBF-E





C33 C9 RAL9005 RAL7040

TCC-PBF-E STAINLESS STE														
Code	Description	L	В	н	d2	f ±0.2	h1	h2	11	12	s	C# [Nm]	M2*** [Nm]	52
600431-C9	TCC-PBF-30-E-C9	40	75	54	6.5	60	7.5	32.5	40	20	M8	12	100	63
600431-C33	TCC-PBF-30-E-C33	40	75	54	6.5	60	7.5	32.5	40	20	M8	12	100	63

TCC-PBF-S

TCC-PBF-S													STAINLESS STEEL		
Code	Description	L	В	н	d2	f ±0.2	h1	h2	11	12	s	C# [Nm]	M2*** [Nm]	۵'۵	
600435-C9	TCC-PBF-30-S-C9	40	75	54	6.5	60	7.5	32.5	40	20	M8	12	7	58	
600435-C33	TCC-PBF-30-S-C9	40	75	54	6.5	60	7.5	32.5	40	20	M8	12	7	58	

Suggested torque for screw assembly.

*** Resistance to joint rotation.

